

V2

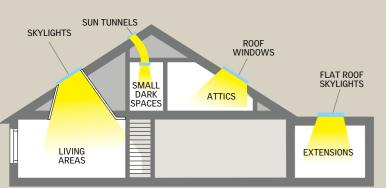
# World-Leading Skylights

ie.

April 2025 Product Information & Price List Skylights, Sun Tunnels, Roof Windows & Accessories

# Contents

- Pitched Roof Skylights 4 **FS** Fixed Skylight VS Manual Skylight **VSE** Electric Skylight VSS Solar Skylight
- Flat Roof Skylights 8 FCM Fixed Skylight VCM Manual Skylight VCS Solar Skylight
- **12** Roof Windows **GGL** Centre-Pivot Roof Window **GPL** Dual Action Roof Window
- **14** Sun Tunnels **TWF** Flexible (Tiled Roof) TWR Rigid (Tiled Roof) TCR Rigid (Flat Roof)
- **16** Blinds Manual & Solar Honeycomb Blackout (Room Darkening) Solar Translucent (Light Filtering)
- **18** Flashing EDW Flashing Custom Flashing
- 20 Light Shafts
- **21** Accessories Manual Controls Electric Controls VELUX ACTIVE
- **22** Price List and Sizes









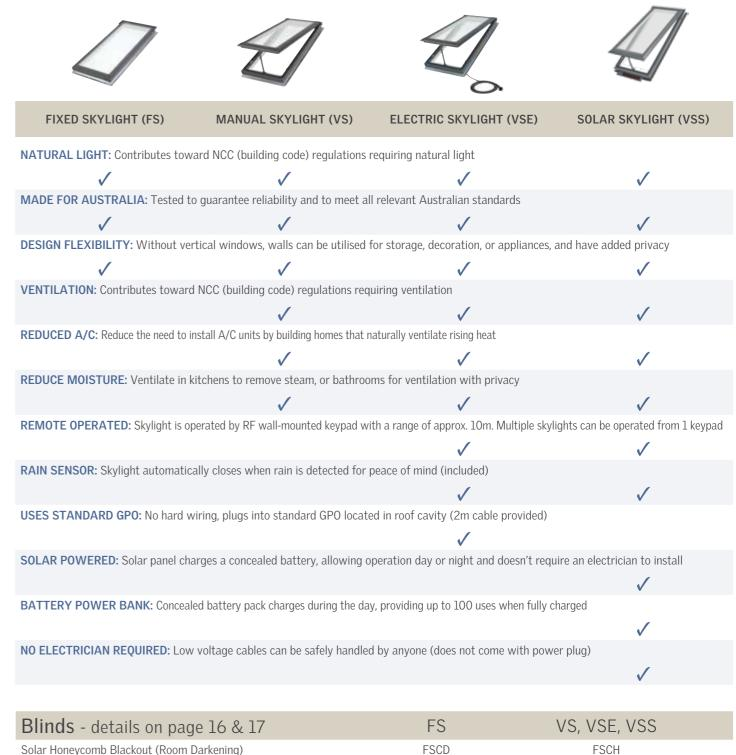
# **Pitched Roof Skylights**



Designed to bring daylight and fresh air into any room, our pitched roof skylights are ideal for roofs over 15° and can be easily installed on tile and corrugated iron roofs using the VELUX EDW flashing kits, or can be custom flashed to suit a wide variety of metal roofs.

Crafted with a durable timber frame, they combine strength, style and performance – helping to transform your home with the beauty of natural light.

\*EDW flashing not suitable for wide span metal profiles such as Trimdek or Klip-lok



FSI D

FSLH

Solar Honeycomb Blackout (Room Darkening) Solar Translucent (Light Filtering)

Blinds can be operated with Wall Mounted Keypad KLI 310 or KLI 312 (included).


# Flashing Information (refer to page 18, 19)

# **Guarantee Information**

10 Years - Skylight, glazing, frame, manual operators, flashing and coverings 3 Years - Blinds, electric & solar components

## Package inclusions

VS - Insect screen, operator (manual) and operating eyelet (manual controls purchased separately) VSE - Insect screen, operator (electric), wall mounted keypad and rain sensor VSS - Insect screen, operator (solar), battery pack, wall mounted keypad, rain sensor and solar panel



# BUILDING CODE REGULATIONS & TECHNICAL PERFORMANCE

### **U VALUE**

### SHGC (Solar Heat Gain Co-efficient)

### UV PROTECTION

99% Reduction of harmful UV spectrum (UVA & UVB)

### BUSHFIRE (AS3959)

BAL 40 \*Custom-made flashing required. Skylight tested in closed position, metal flywire mesh protection required for opening apertures (consult local council). Roof pitch; 18°-75°

## HAIL TEST

VELUX Simulated Tests ASTM E822-2009 \*Hailstone test not performed on solar panel. Solar panel not attached during test.

Window Energy Rating Scheme (WERS)

Maximum 5-star summer rating

**SKYLIGHT STANDARD (AS4285)** 

### OVERHEAD GLAZING (AS1288)

Laminated glass (standard) must be used for skylights installed 3m or more above floor level.

### WIND LOADS - NON-CYCLONIC REGIONS (AS4055)

### **BOUNDARY SEPARATION**

Class 1 and Class 10 buildings: Within 900mm of a boundary wall Class 2 to Class 9 buildings: 3 metres from a boundary wall \*CSIRO assessment report available on request. VELUX recommends consultation with relevant authority for possible Performance Solution before work commences. Skylight assessed in closed position.





HAIL TESTED BUSHFIRE BAL40

# ACCESSORIES (Sold Separately)

Manual Controls (VS only)	
In-reach - Winder handle: Just out of reach - Short control rod (60cm): Out of reach - Extension rod (up to 285cm): (See page 21 for more information)	ZZZ 201 ZOZ 032 ZCT 300
Electric Controls (VSE/VSS only)	
Wall Mounted Keypad KLI 310	
VELUX ACTIVE Indoor climate control system	KIX 300
Smart Home Interface Unit: Building management system interface	KLF 200

Read more about our electric control solutions on page 21.

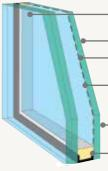
	4	D	D	Ð
	FIXED SKYLIGHT (FS)	MANUAL SKYLIGHT (VS)	ELECTRIC SKYLIGHT (VSE)	SOLAR SKYLIGHT (VSS)
	Skylight: 2.6 Glass: 1.93	Skylight: 2.5 Glass: 1.93	Skylight: 2.5 Glass: 1.93	Skylight: 2.5 Glass: 1.93
	Skylight: 0.24 Glass: 0.28	Skylight: 0.21 Glass: 0.28	Skylight: 0.21 Glass: 0.28	Skylight: 0.21 Glass: 0.28
	$\checkmark$	$\checkmark$	$\checkmark$	$\checkmark$
	$\checkmark$	$\checkmark$	$\checkmark$	$\checkmark$
	$\checkmark$	$\checkmark$	$\checkmark$	$\checkmark$
	$\checkmark$	$\checkmark$	$\checkmark$	$\checkmark$
	$\checkmark$	$\checkmark$	$\checkmark$	$\checkmark$
Ĵ	$\checkmark$	$\checkmark$	$\checkmark$	$\checkmark$
	$\checkmark$	$\checkmark$	$\checkmark$	$\checkmark$
	$\checkmark$	$\checkmark$	$\checkmark$	$\checkmark$





# GLAZING

High Performance Double Glazing



- Laminated inner panes (total 5.36mm) for added safety.

- 3mm outer pane of toughened safety glass. - Low-E<sup>3</sup> coating maximises Light Transmittance / reduces Solar Heat Gain.

 9mm Argon filled cavity together with Low-E<sup>3</sup> coating increases thermal performance by reducing heat flow through the pane.

- ► NEAT<sup>™</sup> Coating on outer pane reduces cleaning frequency.
- Warm edge technology increases energy efficiency.



# Flat Roof Skylights

0°-60° INSTALLATION PITCH

VELUX flat roof skylights are designed to provide flat roofs with a versatile and highperformance skylight, transforming home extensions and other spaces with this roof type when combined with custom flashing.

The curb mounted construction makes them an ideal upgrade when replacing aging plastic dome skylights, as they fit onto the same flashing base while providing hail resistance and the superior insulation of double glazing.



Blinds - details on page 16 & 17 Solar Honeycomb Blackout (Room Darkening)

Blinds can be operated with Wall Mounted Keypad KLI 310 or KL \*Requires ZZZ 199 tray

# Flashing Information (refer to page 18, 19)

# Guarantee Information

10 Years - Skylight, glazing, frame, manual operators, coverings 3 Years - Blinds, electric & solar components

## Package inclusions

**VCM** - Insect screen, operator (manual) and operating eyelet (manual controls purchased separately) **VCS** - Insect screen, operator (solar), battery pack, wall mounted keypad, rain sensor and solar panel



ight (VCM)	Solar Skylight (VCS)
quiring natural light ,	$\checkmark$
r storage, decoration, or applian ,	ces and have added privacy
l plastic dome skylights ,	
ring ventilation	$\checkmark$
at naturally ventilate rising heat ,	
s for ventilation with privacy	$\checkmark$
ith a range of approx. 10m	$\checkmark$
e externally mounted rain sensor	(included)
y, providing up to 100 uses whe	n fully charged
eration day or night and doesn't	require an electrician to install
by anyone	$\checkmark$

FCM	VCM, VCS	
FSCC + ZZZ 199 Tray*	FSCC	
LI 312 (included).		



# BUILDING CODE REGULATIONS/TECHNICAL PERFORMANCE

### **U VALUE**

### SHGC (SOLAR HEAT GAIN CO-EFFICIENT)

### UV PROTECTION

99% Reduction of harmful UV spectrum (UVA & UVB)

### BUSHFIRE (AS3959)

BAL 40 \*Custom-made flashing required. Skylight tested in closed position, metal flywire mesh protecti required for opening apertures (consult local council). Roof pitch; 0-60°.

### HAIL TEST

VELUX Simulated Tests ASTM E822-2009 \*Hailstone test not performed on solar panel. Solar panel not attached during test.

## Window Energy Rating Scheme (WERS)

Maximum 5-star summer rating
SKYLIGHT STANDARD (AS4285)

\*Cyclone test not performed with screws provided, installation requires #8 roofing screws.

OVERHEAD GLAZING (AS1288)

## WIND LOADS - NON-CYCLONIC REGIONS (AS4055)

### NT DTCM PRESSURE RATINGS

 $^{*}\mbox{Skylight}$  must be installed in accordance with the engineering drawings, contact VELUX for moinformation.

### **BOUNDARY SEPARATION**

Class 1 and Class 10 buildings: Within 900mm of a boundary wall Class 2 to Class 9 buildings: 3 metres from a boundary wall \*CSIRO assessment report available on request. VELUX recommends consultation with relevant author for possible Performance Solution before work commences. Skylight assessed in closed position





HAIL TESTED BUSHFIRE BAL40

# **ACCESSORIES** (Sold Separately)

### Manual Controls (VCM only)

In-reach - Winder handle:	ZZZ 212
Just out of reach - Short control rod (60cm):	Z0Z 032
Out of reach - Extension rod (up to 285cm):	ZCT 300

(See page 21 for more information)

Electric Controls (VCS only)

Wall Mounted Keypad KLI 310

VELUX ACTIVE	KIX 300
Indoor climate control system	
Smart Home Interface Unit:	KLF 200
Building management system interface	

Read more about our manual and electric control solutions on page 21.

	FCM	VCM	VCS
	Skylight: 2.9 Glass: 1.93 Skylight: 0.28	Skylight: 2.9 Glass: 1.93 Skylight: 0.24	Skylight: 2.9 Glass: 1.93 Skylight: 0.24
	Glass: 0.28	Glass: 0.28	Glass: 0.28
tion	$\checkmark$	✓ ✓	✓
	$\checkmark$	$\checkmark$	$\checkmark$
	$\checkmark$	$\checkmark$	$\checkmark$
	$\checkmark$	$\checkmark$	$\checkmark$
	✓ ✓	$\checkmark$	$\checkmark$
iore	$\checkmark$		
iority	$\checkmark$	$\checkmark$	$\checkmark$





# GLAZING

High Performance Double Glazing Standard across entire skylight range

-Laminated inner panes (total 5.36mm) for added safety.
 -3mm outer pane of toughened safety glass.
- Low-E <sup>3</sup> coating maximises Light Transmittance / reduces Solar Heat Gain.
-9mm Argon filled cavity together with Low- E <sup>3</sup> coating increases thermal performance by reducing heat flow through the pane.
<ul> <li>NEAT<sup>™</sup> Coating on outer pane reduces cleaning frequency.</li> </ul>
- Warm edge technology increases energy efficiency.

FCM 4646 & FCM 4672 outer pane is 3.9mm.

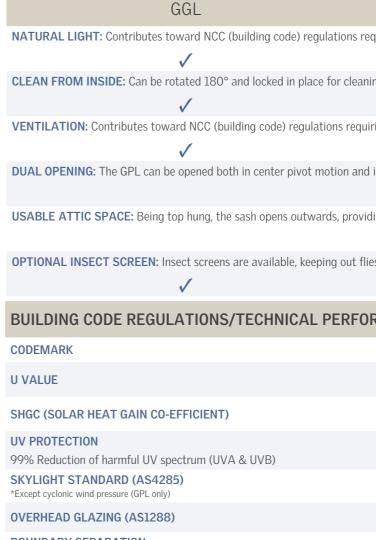


# **Roof Windows**



Specifically designed for use in attic spaces, our roof windows turn underutilised areas into an extra bedroom, retreat or home office. The opening mechanisms have been built to allow quick and easy use within reach, adding both natural light and ventilation to otherwise dark spaces. Roof windows help you maximise your home's potential, allowing your attic to become a functional extension of your living space.





### **BOUNDARY SEPARATION**

Class 1 and Class 10 buildings: Within 900mm of a boundary wall Class 2 to Class 9 buildings: 3 metres from a boundary wall \*CSIRO assessment report available on request. VELUX recommends consultation with relevant possible Performance Solution before work commences. Skylight assessed in closed position

## **OPENING RESTRICTORS**

NCC Vol 1 & 2 regulations (Prevention of Falls from Windows – Balustrades & Barriers): Contact VELUX for information relating to restrictor devices for within-reach opening roof windows



Blinds - details on page 16 & 17

Manual Honeycomb Blackout (Room Darkening)

Insect Screen \*ZIL Insect Screen is fitted to ceiling to cover plaster reveal. Suitable for within-reach applications only. NB: side channel length to be cut to size.

# Flashing Information (refer to page 18, 19)

## **Guarantee Information**

10 Years - Skylight, glazing, frame, flashing and coverings 3 Years - Blinds

	1		о
		GPL	
quiring natural light			
ing the outer pane from ir	nside	1	
ring ventilation		1	
in top hung awning style		J	
ling more functional attic	space	<u>,</u>	
es and mosquitoes		✓ ✓	
RMANCE	GGL		GPL
	$\checkmark$		$\checkmark$
		Roof Window: 1.3 Glass: 1.0	
		Roof Window: 0.30 Glass: 0.30	
	$\checkmark$		$\checkmark$
	$\checkmark$		$\checkmark$
	$\checkmark$		$\checkmark$
authority for	<b>√</b>		$\checkmark$



GGL	GPL
FHC	FHC
ZIL	ZIL



# **Sun Tunnels**

When a traditional skylight isn't an option, sun tunnels offer the perfect alternative. Designed for tight spaces like walk-in robes, pantries and powder rooms, they provide natural light to spaces where a traditional skylight wouldn't fit or when the roof cavity has obstructions. With minimal structural changes required, they are a quick, costeffective way to brighten dark areas by introducing daylight when you don't want to rely on artificial lighting.

	De .		
SUITABLE FOR ROOFING TYPE			
PRODUCT	TWF	TWR	TCR NEW
Suitable for roof material	Tiled Roof	Tiled Roof	Metal Roof
Suitable for roof pitches	15-60°	15-60°	0-60°
Tunnel diameter - 350mm	$\checkmark$	$\checkmark$	$\checkmark$
Highly reflective shaft provides up to $3x$ as much light compared to TWF		$\checkmark$	$\checkmark$
Flexible tunnel allows installation even when obstructions in the roof cavity exist	$\checkmark$		



EASY TO CLEAN EDGE GLOW

**BUILDING CODE REGULATIONS/TECHNICAL PERFORMANCE** 

	TWF	TWR	TCR
CODEMARK	Yes	Yes	TBC
U VALUE	2.4	2.4	N/A
SHGC	0.5	0.61	N/A
BUSHFIRE (AS3959)	N/A	BAL 29 Roof pitch; 18°-60°	N/A
SKYLIGHT STANDARD (AS4285)	Yes *Except Cyclonic Wind Pressure	Yes *Except Cyclonic Wind Pressure	YES





BUSHFIRE BAL29

Flashing Information (refer to page 18, 19) TCR requires custom flashing.

**Guarantee Information** 7 Years

# Package inclusions

TWF - Integrated flashing, 2000mm flexible tunnel and ceiling diffuser

TWR - Integrated flashing, 1700mm rigid tunnel including 2x 45° 'elbows' and ceiling diffuser

TCR - 1150mm rigid tunnel including 2x 45° 'elbows' and ceiling diffuser


# **CEILING DIFFUSER**

Threaded diffuser screws on and off allowing for easy removal for cleaning.

A clear ring along the diffuser's circumference extends the reach of the light.







# **Skylight & Roof Window Blinds**

No window is complete without a blind and the same is true for skylights. VELUX blinds are tailored to perfectly fit VELUX skylights, giving you control at your fingertips.

Whether you're looking for a solution to soften natural light or provide total blackout, our range of blinds provides the ideal solution. Choose from our manual and solar Honeycomb Blackout (room darkening) or Solar Translucent (light filtering) blinds to complete your skylight installation. 16

# Manual & Solar Honeycomb Blackout (Room Darkening) - Ultimate Light Control & Insulation

For those who want superior thermal comfort and light blocking. Double-layered fabric for superior insulation – Keeps your home cooler

- in summer and warmer in winter.
- Room darkening effect Ideal for bedrooms and media rooms.
- Modern, sleek design Neatly retracts for a clean look when not in use.

Best for: Bedrooms, Home Offices, Media Rooms

# Solar Translucent (Light Filtering) - Soft Light & Privacy

For those who love diffused or softer natural light.

- Gently diffuses daylight Reduces glare while maintaining a bright, airy feel.
- Flexible light control Adjustable to any position on the skylight.
- Elegant fabric texture Adds softness and warmth to any room. •

# Best for: Living Rooms, Kitchens & Bathrooms

Blind	Light Reduction	Heat Redu	uction			
Manual & Solar Honeycomb Blackout (Room Darkening)	98%	70%	)			
Solar Translucent (Light Filtering)	40%	27%	)			
BLIND OPTIONS (in stock)		FS	VS, VSE, VSS	S FCM	VCM, VCS	GGL, GPL
Manual Honeycomb Blackout (Room Darkenin 1045	g)					FHC
Solar Honeycomb Blackout (Room Darkening) 1045	_	FSCD	FSCH	FSCC + ZZZ 199 Tray*	FSCC	
Solar Translucent (Light Filtering) 1016		FSLD	FSLH			

Solar blinds can be operated with Wall Mounted Keypad KLI 310 or KLI 312 (included). \*Requires ZZZ 199 tray to install blind.

# Special Order Skylight and Roof Window Blind Options

Additional colours available upon request. Our special order blinds are shipped from Europe. Contact VELUX for more information. Manual & Solar Honeycomb Blackout (Room Darkening) Solar Translucent (Light Filtering)







1256	1259	1275	1282	1286
Classic White	Classic Sand	Natural	Dark Grey	Jeans Blue
1274	1276	1277	1278	1280
Charcoal	Dusty Brown	Dustry Sand	Beige	Forest Green
	Neret IE			

1281 Mint Green



1283 Light Beige



1284 Grey




1285 Soft Blue





Red Wine



# Flashing

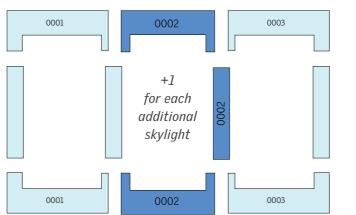
# VELUX Flashing EDW

VELUX offers a range of flashing kits designed to integrate your skylights perfectly into your roofing material, ensuring the skylight is weathertight in Australia's varying weather conditions.

EDW Flashing is designed to direct water through the aluminium side channels and over the apron, which is designed to be moulded to the shape of your tiles for a secure fit.

EDW Flashing is compatible with metal roofs that feature a profile height of less than 30mm, such as corrugated iron. Alternatively, custom flashing is a common option for metal roofing. For slate roofs, VELUX provides a range of EDL flashing solutions tailored to meet your needs.

## Side by Side



VELUX skylights can be coupled together using 'combi' flashing in a variety of configurations to add truly inspiring features to any room of the house.

When installing skylights with 'combi' flashing, skylights must be installed with a strict 100mm space between each skylight. Contact VELUX when installing VSS above/below combination due to positioning of solar panel.

# **Custom Flashing - All Other Solutions**

Required for flat roof skylight installations. Also useful in situations where VELUX flashing isn't suitable - such as in bushfireprone areas, when installing outside the recommended roof pitch range (using a pitch adaptor), or when colour matching to the roof is preferred.

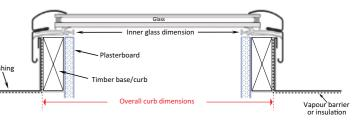
Not supplied by VELUX, contact VELUX for more information on custom flashing.



Note: Timber on custom-made base ideally should not exceed 38mm - otherwise plasterboard / lining when installed may encroach upon glass area. \*Skylight must be installed on a timber base with plasterboard as shown (typical installation) to achieve 2.9 U-value rating.



# Preparation guide for custom-made flashing.



# **Light Shafts**

# Why Getting it Right Matters

The internal lightshaft is a crucial element for your skylight installer to get right, as it significantly impacts both the appearance and performance of your skylight. A well-designed lightshaft enhances the overall look while maximising natural light. When done correctly, it can completely transform a space, making it brighter, more open and visually stunning.



# Splaving the Shaft

The angle and size of the lightshaft are key factors in determining how light enters the room. Splaying the shaft (angling the shaft outward) creates a larger footprint on the ceiling. By creating a wider opening with the lightshaft you have a better view to the sky and maximise the amount of natural light entering the room.

# Refining the Finish

In cathedral ceilings, where exposed trusses or bulkheads are present between multiple skylights, wrapping the timber with gyprock can highlight architectural elements rather than detract from them. A detailed and well finished bulkhead or truss wrap ensures the skylight feels like an intentional design feature rather than an afterthought.

# Think Outside the Square

A lightshaft does not have to mirror the shape of the skylight itself. The internal shaft can be finished in a variety of creative forms, such as circles, ovals or even star shaped designs. This flexibility allows homeowners and designers to transform the lightshaft into a unique architectural feature, showcasing the skylight in the best light.

# **Accessories**

# MANUAL ACCESSORIES



# **ELECTRONIC ACCESSORIES**

# Interface Unit: KLF 200

Interface unit for building management systems and 3rd party switches. KLF 200 can be set up to perform 5 independent groups of products.

Keypad: KLI 310

Radio frequency wall mounted keypad used to operate VELUX products. Comes with a wall mounting kit. Battery powered (AAA).





# **VELUX ACTIVE**

With VELUX ACTIVE, sensors continuously monitor the temperature, humidity and CO2 levels in your home and open or close your VELUX electric and solar powered products to create a healthier indoor climate. VELUX ACTIVE kit includes 1x Gateway, 1x Climate Sensor and 1x Departure Switch.

## **Internet Gateway**

The Gateway allows you to control your VELUX products from your smartphone and connects your VELUX products, indoor climate sensor and departure switch. It takes inputs from local weather data, your smartphone and sensors to control your VELUX products. The Gateway operates on 2.4 GHz, ensure you select the 2.4 GHz channel in dual mode on your modem.

**Climate Sensor** 

quality (CO2 levels) in the room.

One climate sensor is recommended per room with VELUX products. Additional sensors, such as the KLA 300, can be purchased.

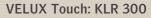
## **Extension Rods**

## Short Control Rod: ZOZ 032

60 cm rod that attaches to the operating hook for use just out of reach.



Telescopic Rod: ZCT 300 Adjustable telescopic rod that can be extended between 145-285cm to operate VS/VCM skylights.



All-in-one remote designed to control VELUX products such as skylights and blinds. Can be fitted to the wall with magnetic holder. Battery powered (AAA).





**Departure Switch** 

The indoor climate sensor continuously

Tap the departure switch as you leave measures temperature, humidity and air home to turn off the VELUX ACTIVE system while you're away.

# **Price List**

Skylights and roof windows (does not apply to FCM models) can only be installed as per orientation depicted below.

### **Pitched Roof Skylights** $\Delta^{1}$ . 15°-90° Overall frame dimension wxh mm 550x700 550x980 550x1180 550x1400 550x1800 780x780 780x980 780x1180 780x1400 1140x700 1140x1180 Skylights Size code C01 C04 C06 C08 C12 M02 M04 M06 M08 S01 FS (Fixed Skylight) RRP \$ 532 614 705 788 1114 725 765 866 969 843 RRP \$ VS (Manual Skylight) 1228 1248 1334 1402 1402 1463 1597 1731 1540 VSE (Electric Skylight) RRP \$ 2311 2339 2402 2461 -2509 2618 2727 2595 -VSS (Solar Powered Skylight) RRP \$ 2492 2653 2705 2822 2941 2522 2590 -2643 2798 Blinds Size code C01 C04 C06 C08 C12 M02 M04 M06 M08 S01 FSCD (Solar Honeycomb Blackout (Room 641 RRP \$ 614 614 614 614 768 628 628 628 628 Darkening) FS FSLD Solar Translucent (Light Filtering) FS RRP \$ 614 614 614 628 628 628 628 641 614 -FSCH Solar Honeycomb Blackout (Room RRP \$ 614 614 614 614 628 628 628 628 641 Darkening) VS/VSE/VSS FSLH Solar Translucent (Light Filtering) RRP \$ 614 628 641 614 614 614 628 628 628 -VS/VSE/VSS Flashing Size code C01 C04 C06 C08 C12 M02 M04 M06 M08 S01 EDW (Tile/Corrugated Iron Roof)\* RRP \$ 109 139 122 152 131 131 135 138 114 115

\*EDW flashing not suitable for wide span metal profiles such as Trimdek or Klip-lok

# Flat Roof Skylights

0°-60°																
FCM inner glass dimension wa	ch mm	368x775	572x572	572x775	572x876	572x1181	572x1792	775x775	775x1181	775x1410	775x1842	876x876	876x1181	1181x572	1181x1181	1181x1842
Overall curb dimension wxh m	ım	460x870	665x655	665x870	665x970	665x1275	665x1885	870x870	870x1275	870x1505	870x1935	970x970	970x1275	1275x665	1275x1275	1275x1935
Skylights	Size code	1430	2222	2230	2234	2246	2270	3030	3046	3055	3072	3434	3446	4622	4646	4672
FCM (Fixed Skylight)	RRP \$	351	381	414	438	497	896	481	611	745	1889	547	645	-	677	2102
VCM (Manual Skylight)	RRP \$	-	1296	-	1400	1547	-	1621	1760	-	-	1694	-	-	2064	-
VCS (Solar Skylight)	RRP \$	-	2510	-	2654	2828	-	2837	2976	-	-	2899	-	2846	3119	-

### FCM 2270/3072/4672 not recommended for landscape orientation.

FSCC Solar Honeycomb RRP\$ - 615 615 615 615 706 627 627 - 641 641 680 680	Blinds*	Size code	1430	2222	2230	2234	2246	2270	3030	3046	3055	3072	3434	3446	4622	4646	4672
Blackout (Room Darkening)	FSCC Solar Honeycomb Blackout (Room Darkening)	RRP \$	-	615	615	615	615	706	627	627	-	-	641	641	680	680	-

FCM Blind Trays*	Size code	1430	2222	2230	2234	2246	2270	3030	3046	3055	3072	3434	3446	4622	4646	4672
ZZZ 199	RRP \$	-	95	95	95	95	122	98	98	-	-	101	101	105	105	-

\*ZZZ 199 blind tray required to install FSCC blind to FCM skylight.

Refer to your VELUX distributor for shipping times.

Price list effective 1st April 2025. All prices are supply only and include GST. Prices subject to change without notice. All prices are Recommended Retail Prices (RRP) only.

# **Roof Windows**

S06

1006

1941

2894

3120

S06

641

641

641

641

S06

162

15°-90° INSTALLATION FTICH							
Overall frame dimension wxh mm		550x780	550x980	780x980	780x1180	780x1400	1140x1180
Roof Windows	Size code	CK02	CK04	МК04	MK06	MK08	SK06
GGL (Centre Pivot Roof Window)	RRP \$	814	863	1010	-	1234	1528
GPL* (Dual Action Roof Window)	RRP \$	-	969	1114	1221	1381	1608
*GPL suitable for 15°-55° installation pite	ch.						
	Cine and	01/00	01/04	MIZOA	MI/O/	MIZOO	CI/O/

Blinds	Size code	CK02	CK04	MK04	MK06	MK08	SK06
FHC Manual Honeycomb Blackout (Room Darkening)	RRP \$	247	265	273	292	318	342
ZIL (Insect Screen)	RRP \$	339	339	419	419	419	465
Flashing	Size code	CK02	CK04	MK04	MK06	MK08	SK06
EDW (Tile/Corrugated Iron Roof)*	RRP \$	109	126	145	149	152	170

Blinds	Size code	СК02	CK04	MK04	MK06	MK08	SK06
FHC Manual Honeycomb Blackout (Room Darkening)	RRP \$	247	265	273	292	318	342
ZIL (Insect Screen)	RRP \$	339	339	419	419	419	465
Flashing	Size code	CK02	CK04	MK04	MK06	MK08	SK06
EDW (Tile/Corrugated Iron Roof)*	RRP \$	109	126	145	149	152	170

\*EDW flashing not suitable for wide span metal profiles such as Trimdek or Klip-lok

# Sun Tunnels

# Product TWR 0K14 - 1700mm tunnel length (Rigid Sun Tunnel, Pitched Roof). TWF 0K14 - 2000mm tunnel length (Flexible Sun Tunnel, Pitched Roof). TCR 014 - 1150mm tunnel length (Rigid Sun Tunnel, Flat Roof). ZTR OK14 (Rigid Extension 1240mm).

## Accessories

/10000			
Product	Description		
ZZZ 201	Winder handle (white to operate VS opening skylights within reach).	RRP \$	57
ZZZ 212	Winder handle (white to operate VCM low pitch opening skylights within reach).	RRP \$	57
ZZZ 203	Eyelet with Universal Joint.	RRP \$	69
ZOZ 032	Short rod control (60 cm) to operate within reach.	RRP \$	70
ZCT 300	Extendable rod control to operate manual opening skylights, 145cm - 285cm length.	RRP \$	96
KIX 300	VELUX ACTIVE starter kit - includes 1 x internet gateway, 1 x climate sensor, 1 x departure switch.	RRP \$	709
KLA 300	VELUX ACTIVE Indoor climate sensor. Additional climate sensors required to extend your VELUX ACTIVE system to additional rooms.	RRP \$	317
KLF 200	Interfact Unit. Connect to third party building management systems, sensors and switches.	RRP \$	741
KLR 300	Touchscreen remote to operate multiple products.	RRP \$	285
KLI 310	Radio frequency wall mounted keypad used to operate VELUX products.	RRP \$	176

Price list effective 1st April 2025. All prices are supply only and include GST. Prices subject to change without notice. All prices are Recommended Retail Prices (RRP) only.

RRP \$	747
RRP \$	461
RRP \$	795
RRP \$	297





VELUX Australia Pty Ltd 78 Henderson Road, Alexandria NSW 2015

> 1300 859 856 customer.service@velux.com.au ② @veluxaustralia

# velux.com.au

The utmost care has been taken to provide accurate information. However, VELUX shall not be held responsible for any consequences arising from any errors or omissions in the catalogue nor for any damage or accidental loss resulting from the use of the information herein. VELUX reserves the right to modify, through development improvements, the products displayed in this brochure without notification. \*2025 VELUX GROUP, VELUX<sup>®</sup>, VELUX logo, Made for Australia logo are registered trademarks. V-AUS 0325