

7943

(Model MOH7943 AU)

Heat Output Efficiency Coverage 12.5kW av 73% av up to 150m²

Emissions

1.3 grams/kg

Morsø has teamed up with talented Danish designer Monica Ritterband to create a cast iron wood burning stove that is beautiful, innovative and practical.

This cylindrical wood burner is a real focal point with a large curved front window and double-glazed glass to the sides. The smallest details on the 7943 are designed to delight - like the polished stainless steel handle, which is a dramatic contrast to the rich dark grey of the cast iron. Or the self-closing door, which slides into place with a soft click.

Internally a superior air wash system blows hot air across the inside of the glass to keep the viewing area clean, and the combustion technology uses pre-heated air to ensure a higher temperature in the firebox, so that almost all the flue gases are burnt, which results in both a more environmentally friendly combustion and better fuel economy.

A optional Heat Storage system perfectly integrates on top of the wood burning fireplace, blending seamlessly into the design. The system enables you to store heat and emits its slowly for a longer period of time, providing an eco-friendly option.

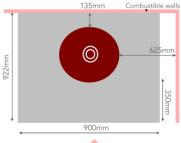


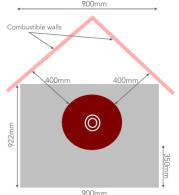
Dimensions

Features

Clearances

	Width	Depth	Thickness
Hearth depth inc 350 in front and 135 to rear. Thickness: Equal to 6mm cement fibre sheet	900	922	6

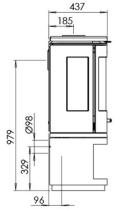




Flue Shield Configuration	Rear	Side	Front	Corner
No shielding	-	-	-	-
Perforated Mesh Flue Shield	135	625	350	400

CLEARANCES BASED ON INSTALLATION HAWKWIND 6" TRIPLE SKIN FLUE KIT WITH A PERFORATED MESH FLUE SHIELD

400 752





STANDARD FEATURES

- Tertiary air system that draws air up the back of the fire and then injects it to the upper chamber to burn of excess gases
- Cast-iron casting
- Chromium treated internal castings
- Superior air wash system keeps the glass clean for unparalleled fire viewing
- Self-closing door
- Double glazed windows
- Convection system that ensures a steady and even flow of hot air throughout the room
- Rugged ash pan made of heavy gauge steel
- Vertical smoke exit through the top with the option to switch to a Horizontal smoke exit through the Rear
- Weight : 162kilos
- Maximum log width : 300mm
- Flue Spigot Size : Ø 150mm 6inch
- Internal Firebox : 240-390[w] x 295[d] x 440[h]
- Viewing Area: 316.1[w] x 400[h]
- Warranty : Limited 10 years manufactures

OPTIONAL ACCESSORIES

- Outside Air Kit Adapter for Rear Connection
- Low / High Top modules for additional Heat Storage Modules and Bricks
- Cabinet Door. This elegant curved door matches the shape of the base and is easy to fit.

Information supplied is to assist you in your choice of a suitable fire. It is not intended to be all the information required to install the fire and does not replace the installation manual which provides more detailed information. In the interest of product development Morso reserves the right to change specifications without prior notice.

All measurements are in millimetres unless otherwise stated.