

1440

(Lucifer Model MOH1440 AU)

Heat Output **Efficiency** Coverage

**Emissions** 

6.8kW av

65% av up to 90m<sup>2</sup>

1.4 grams/kg

Morsø has worked hard to combine their long stove tradition with modern innovation and the 1440 series is a convincing example of this.

The innovation of the 1440 comes from their 167 years of experience constructing cast iron products to combine both the latest technology with a quality and user-friendly design.

Handcrafted in Denmark this fire can be recognised by its cast iron side panels. These panels act as a heat exchanger drawing cool air from the floor. The air is then heated before flowing naturally back into the room. A top air control lets you adjust for secondary burning as well as using the bottom control to the combustion rate.

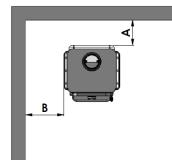
Internally the 1440 has an air wash system that circulates air around the fire and flushes it over the glass to keep the viewing window clear. It is also equipped with a riddling grate and ash pan which allows for a clean and convenient disposal off ashes.

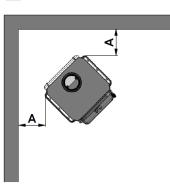
Danish design has been delighting the world for many years, and the architects and designers at Morso have made Danish design a real talking point. In 1915 Morso received the honour of being appointed to the Royal Danish Court. This prestigious appointment means that the products produced are held to the highest standards of quality.



# Clearances

### Width Depth **Thickness** Hearth depth inc 300 in front. 665 818 35 Thickness: Equal to 3.5mm cement






Flue Shield Configuration	Rear [A]	Side [B]	Front	Corner
No shielding	-	-	-	-
Rear Flue Shield or Perforated Mesh	150	230	300	150

CLEARANCES BASED ON INSTALLATION STANDARD 6" FLUE KIT WITH 180° S/S FLUE SHIELD OR PERFORATED MESH

## Dimensions







### **Features**

### STANDARD FEATURES

- Convection panels for an even distribution of heat
- Non catalytic clean burn technology for more complete combustion and high heat output
- Superior air wash system keeps the glass clean for unparalleled fire viewing
- Rugged ash pan made of heavy gauge steel
- Cast-iron baffle
- Gasketed cast iron stove plates provide a tighter seal that requires less maintenance through years of operation
- Vertical smoke exit through the top with the option to switch to a Horizontal smoke exit through the Rear
- Weight: 85kilos

Maximum log width: 250mm Flue Spigot Size: Ø 150mm 6inch

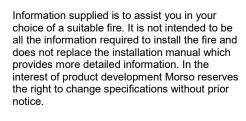
Internal Firebox: 310[w] x 280[d] x 240[h]

Viewing Area: 212[w] x 240[h]

Warranty: Limited 10 years manufactures

### **OPTIONAL ACCESSORIES**

- Morso Classic Fire Tools [62900221]
- Morso Classic Cast Iron Trivet with NAC motif [61753201]



All measurements are in millimetres unless otherwise stated.

