



We are proud of our tradition, history and even more so to be one of the leading, Australian wood heater manufacturers since 1978.

nectre.com 1300 554 155

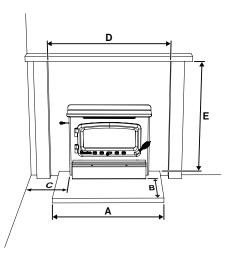


INBUILT

Heat Output Efficiency Emissions

- 13kW peak (10.5kW avg)
- 70% peak (62% avg)
- 0.9 grams/kg

Clearance

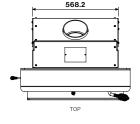


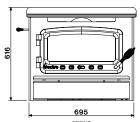
Flue Sheilding	Α	В	С	D	Е
Installation	900	290	355	1050	1160

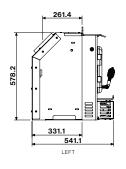
Note: *290mm hearth if thickness is 40mm, can be reduced to 190mm hearth if elevated on 110mm hearth, eg. brick hearth.

All measurements are in mm

Dimensions







Features

- Alluring and elegant design
- Massive Firebox with a dimension of 500 X 340 X 300 and volume of 51 liters.
- Increased burn time

Advanced remote control 3 speed fan.

- Excellent insulation for immense
- efficiency

Hearth from front of appliance - 190 -

290* (depending on thickness)

